# A Product Lifecycle Approach to Sustainability



Levi Strauss & Co. San Francisco, CA March 2009

### Why a Product-Lifecycle Approach?



- In 2006, we had several programs in place to address environmental impacts associated with the production of our products and the operation of our facilities
  - Environmental compliance programs
  - Supplier Code of Conduct program
  - Global Effluent Guideline program
  - Levi's<sup>®</sup> eco products (e.g., using organic cotton)
- We needed a credible, science-based method for measuring the full environmental impact of our products so that we would be able to identify a vision and set of priorities for our environmental work going forward
- We commissioned a lifecycle assessment (LCA) of two of our core products, which yielded some surprising results
- By taking a product-lifecycle approach to our work, we were able to develop a set of strategies to address the greatest impacts of our business on the environment
- Our product-lifecycle approach addresses both environmental sustainability and the sustainability of our business

## What Is a Product-Lifecycle Assessment?



- Quantitative method to evaluate the environmental impact of products using:
  - Lifecycle perspective (system analysis) e.g., from the cultivation of cotton to the end of the product's useful life ("cradle to grave")
  - Mass and energy balance (input/output inventory)
    - Direct Data inputs and outputs associated directly with product
    - Indirect Data inputs and outputs used to make the direct inputs (often using extensive industry-average data sets)
  - Impact assessment categories
    - To translate the input and output data to the environmental impacts of the system
- Typically, does not include:
  - Social impacts
  - Economic impacts



### **Definition of LCA from ISO 14040\* Series:**



"...the compilation and evaluation of the inputs, outputs and the potential environmental impacts of a product system throughout its lifecycle"



### **A Credible Methodology**



- Forty-year history
  - 1969: Glass bottle recycling vs. one-use PET bottles
  - 1970s: Energy crisis prompted energy-efficiency studies
  - 1997–2001, 2006: International Standards Organization (ISO)
     14040 series
- Consensus on LCA practice
  - University graduate programs
  - LCA professional certification (LCACP)
  - LCA to be integrated into LEED program for certification of green buildings
  - United Nations Environmental Program (UNEP) Lifecycle Initiative
  - European Union Integrated Product Policy (IPP)
  - National Institute of Standards and Technology (NIST) using LCA for preferable purchasing by U.S. federal government

### **Our Project Scope**



- Selected high-volume product:
  - Levi's<sup>®</sup> 501<sup>®</sup> jean, medium stonewash
  - Produced for the U.S. market during the 2006 production year
- Studied the full lifecycle cradle to grave
- Data compiled from
  - LS&CO. suppliers
  - GaBi 4 software datasets (used by LCA professionals, academics, government and other objective parties)
- Followed ISO 14040 series standards for results intended for internal use only
- Additional review (Phase 2) enables LS&CO. to share select data publicly and refer to LCA findings in conversations around our sustainability story and programs
- Conducted by PE Americas, Boston, MA

### The LCA Results of the Studied Levi's® 501® Jean



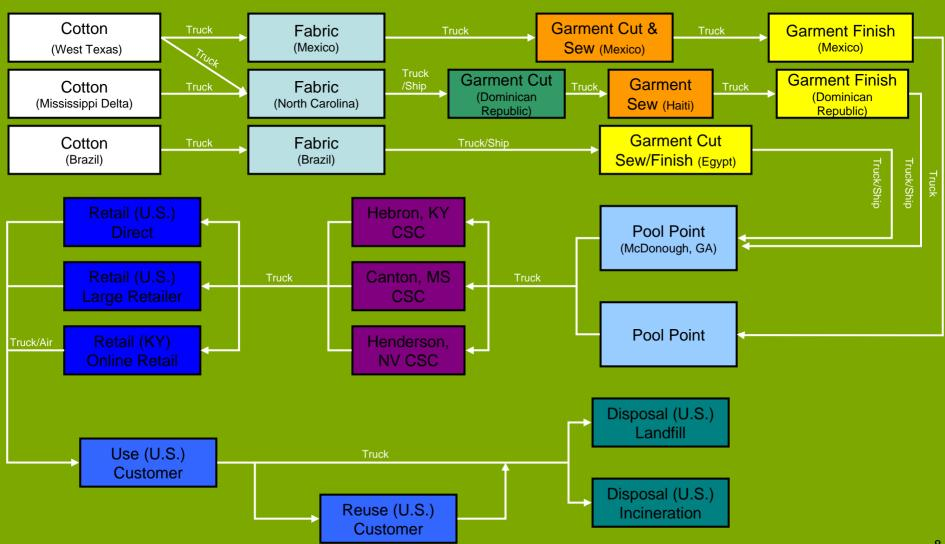
- Shrink to fit fabric
- 0193 Finish
- Medium stone wash
- U.S. Market,
   2006 production year



# Levi's® 501® Jean System Boundary




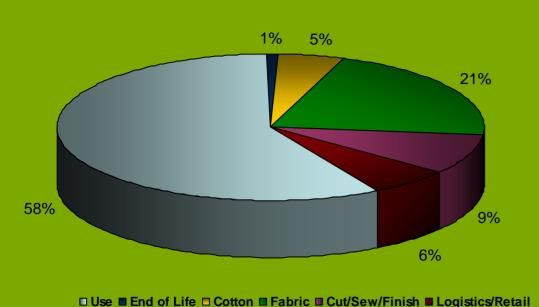
Studied product produced for U.S. market during the 2006 production year using 0193 medium stone wash finish



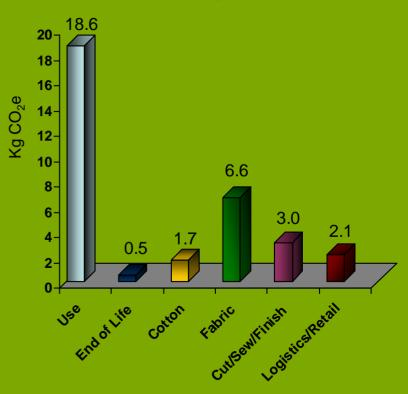
# Levi's® 501® Jeans – Climate Change







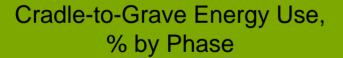
Cradle-to-Grave Climate Change, Amount by Phase

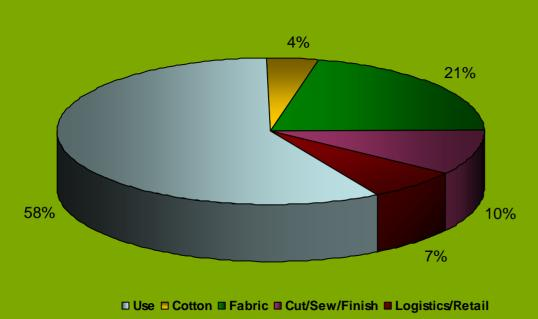


For the studied Levi's® 501® jeans (cradle to grave), the climate-change impact was highest at the consumer-use phase (58%)

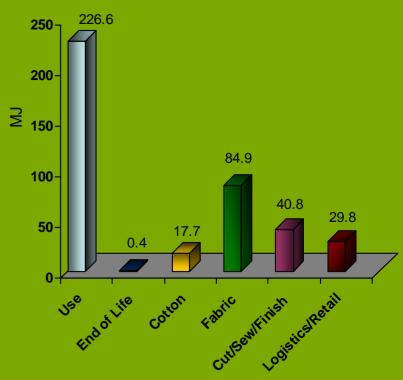
# Levi's® 501® Jeans – Energy Use







Cradle-to-Grave Energy Use (MJ), Amount by Phase

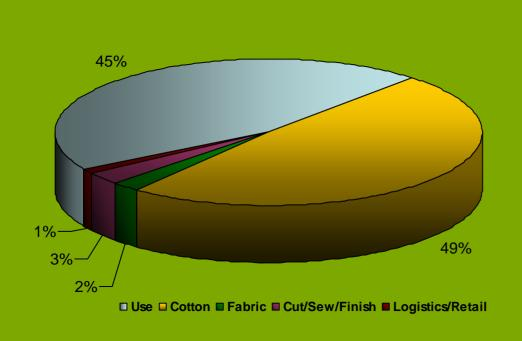


For the studied Levi's® 501® jeans (cradle to grave), the energy-use impact was highest at the consumer-use phase (58%)

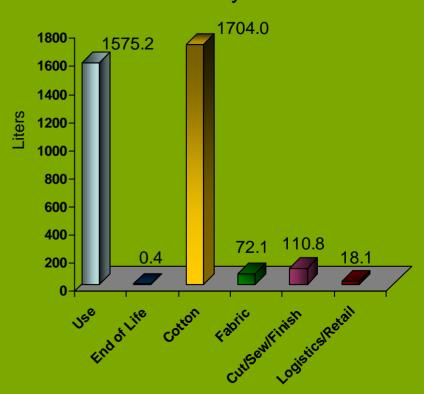
# Levi's® 501® Jeans – Water Consumption



Cradle-to-Grave Water Consumption, % by Phase



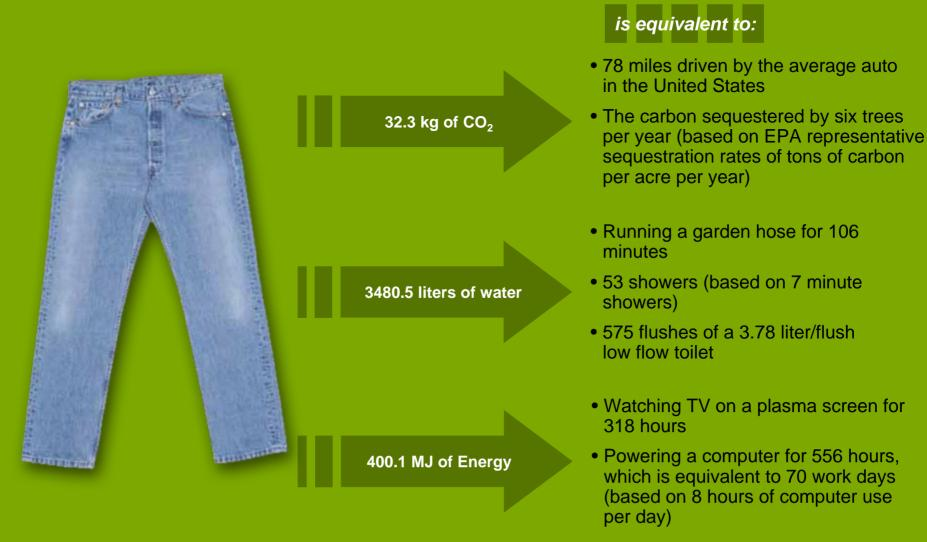
Cradle-to-Grave Water Consumption,
Amount by Phase



For the studied Levi's<sup>®</sup> 501<sup>®</sup> jeans (cradle to grave), water consumption was highest at the cotton-production and consumer-use phases (49% and 45% respectively)

### Product-Lifecycle Impact of Studied Levi's® 501® Jean

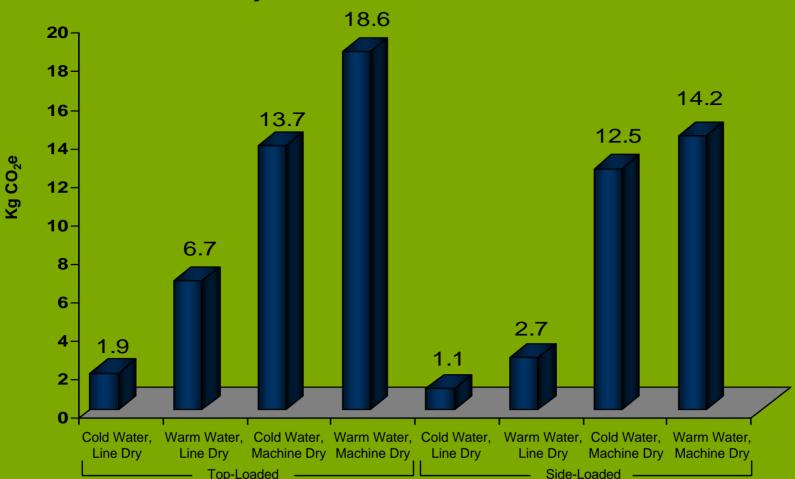




### **Consumer Care – Reducing Climate Change Impact**



# How water temperature and the type of machine(s) you use can make a difference



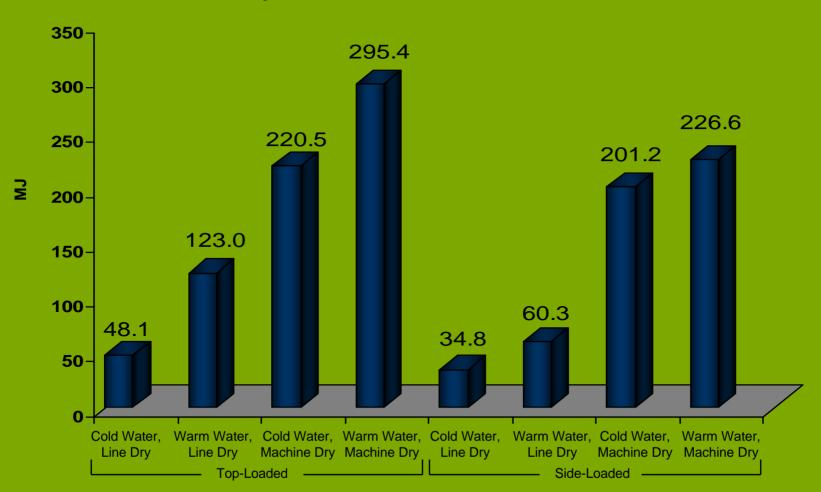
Washer information derived from the following sources:

- The Federal Trade Commission Appliance Energy Data: http://www.ftc.gov/bcp/conline/edcams/eande/appliances/clwasher.htm
- Bole, Richard. "Life-Cycle Optimization of Residential Clothes Washer Replacement", Center for Sustainable Systems, University of Michigan, April 21, 2006. Available at: http://css.snre.umich.edu/css\_doc/CSS06-03.pdf (Appendix C of the University of Michigan report contains detailed washer energy efficiency data, from the Association of Home Appliance Manufacturers)

### **Consumer Care – Reducing Energy Use Impact**



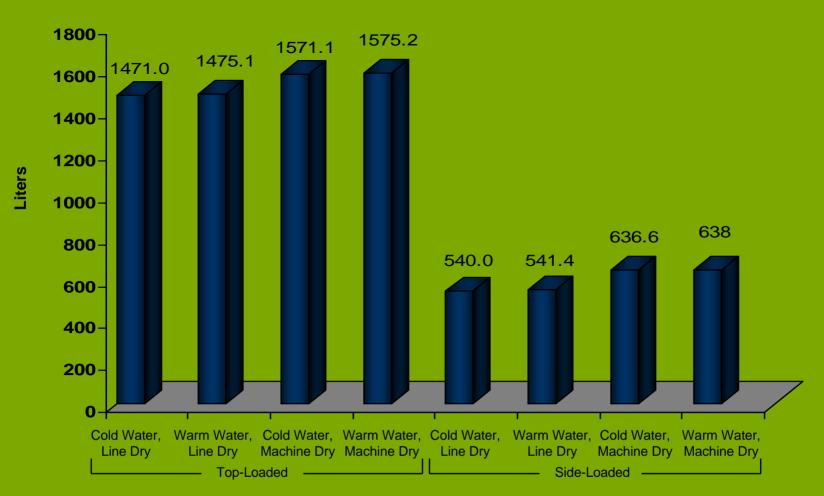
# How water temperature and the type of machine(s) you use can make a difference



### **Consumer Care – Reducing Water Consumption**



# How water temperature and the type of machine(s) you use can make a difference



## **Number of Washes – Climate Change Impact**



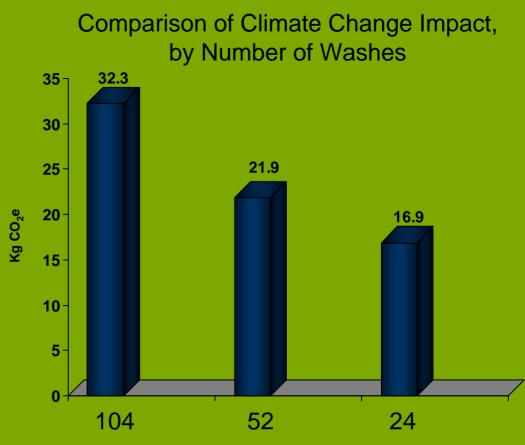
Denim is a hearty fabric. We don't need to wash our jeans after every wear.

#### 52 Washes

Consumers can decrease the climate change impact by about 32 percent by decreasing the number of times they wash their jeans to once every two weeks from once per week

#### 24 Washes

Consumers can decrease the climate change impact by about 48 percent by decreasing the number of times they wash their jeans to once per month from once per week



Cradle-to-Grave Totals (Number of Washes)

<sup>\*</sup>Based on top loaded/warm water/machine dry

<sup>\*</sup>LCA assumed 104 washings (once per week for two years)<sub>6</sub>

## Number of Washes – Energy Use Impact



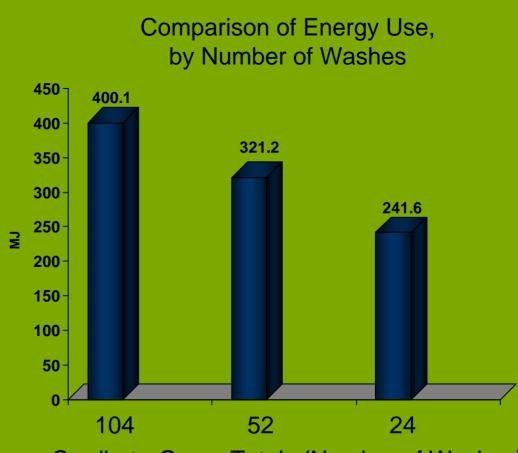
Denim is a hearty fabric. We don't need to wash our jeans after every wear.

#### 52 Washes

Consumers can decrease the amount of energy used when caring for their jeans by about 20 percent by decreasing the number of times they wash their jeans to once every two weeks from once per week

#### 24 Washes

Consumers can decrease the amount of energy used when caring for their jeans by about 40 percent by decreasing the number of times they wash their jeans to once per month from once per week



Cradle-to-Grave Totals (Number of Washes)

<sup>\*</sup>Based on top loaded/warm water/machine dry

<sup>\*</sup>LCA assumed 104 washings (once per week for two years),7

## **Number of Washes – Water Consumption**



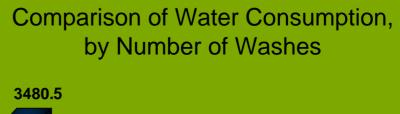
Denim is a hearty fabric.
We don't need to wash our jeans after every wear.

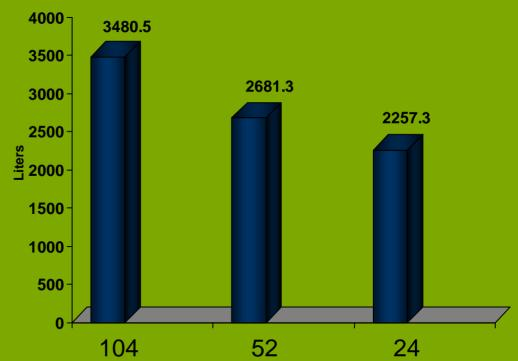
#### 52 Washes

Consumers can decrease water consumption by about 23 percent (799.2 liters) by decreasing the number of times they wash their jeans to once every two weeks from once per week

#### 24 Washes

Consumers can decrease water consumption by about 35 percent (1,223.3 liters) by decreasing the number of times they wash their jeans to once per month from once per week





Cradle-to-Grave Totals (Number of Washes)

<sup>\*</sup>Based on top loaded/warm water/machine dry

<sup>\*</sup>LCA assumed 104 washings (once per week for two years)<sub>8</sub>

#### What We Learned from Our Product Lifecycle Assessment



- When we look at the full product lifecycle, the majority of environmental impacts occur in lifecycle phases outside of our direct control
- In order for us to decrease our overall environmental impact, we need to continue our efforts within our own sphere of influence in addition to focusing on:
  - Cotton production: the cultivation of our most important raw material
  - Consumer engagement: we are a consumer-facing company, in constant conversation with the consumer about style and quality. We will engage and educate our consumers on the environmental impact of their fashion choices and the responsible care of their washable garments





### **Examples of Our Product Lifecycle Approach in Action**



- Engaging consumers:
  - Levi Strauss & Co. partnered with the Alliance to Save Energy and Proctor & Gamble, makers of Tide<sup>®</sup> Coldwater, to co-promote our Signature by Levi Strauss & Co.<sup>™</sup> jeans in Wal-mart stores, encouraging consumers to save energy and money by washing their jeans in cold water
  - Product care labels: The Levi's® brand is in the process
    of changing all care labels on the brand's products,
    instructing consumers to wash in cold water and tumble
    dry medium. The new instructions will allow consumers
    to reduce their own environmental/climate change impact
    and save money on their utility bills
- Reducing product packaging
- Incorporating resource-efficiency factors in product design and manufacturing, including finishing technologies that allow us to reduce our water and energy consumption
- Addressing cotton sustainability through participation in projects such as the Better Cotton Initiative





### **Benefits of Our Product Lifecycle Assessment**



- Helps us focus on the most significant environmental impacts as we develop and evaluate sustainability programs and policies
- Aids discussions with product designers, product managers, merchandisers and other employees on the concept of designing for sustainability
- Supports engagement with external stakeholders as we describe our environmental priorities and goals



# A Product Lifecycle Approach to Sustainability




Levi Strauss & Co.

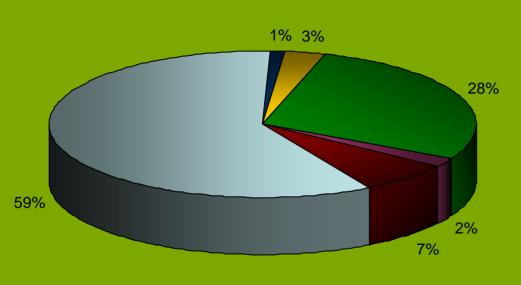
San Francisco, CA March 2009

# **Appendix**

# **Dockers® Original Khaki – Climate Change**

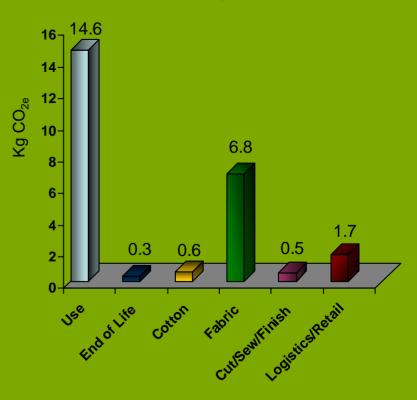






□ Use ■ End of Life □ Cotton ■ Fabric □ Cut/Sew/Finish ■ Logistics/Retail

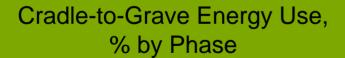
#### Cradle-to-Grave Climate Change, Amount by Phase

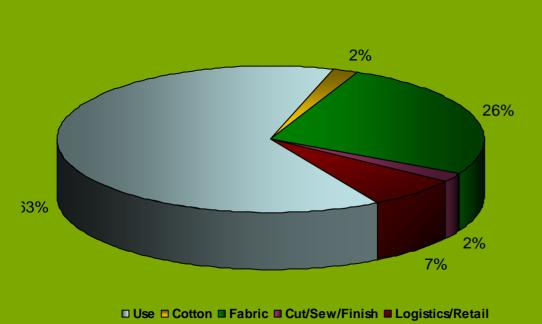


For the studied Dockers® Original Khaki pant (cradle to grave), we found the climate-change impact was highest at the consumer-use phase (59%)

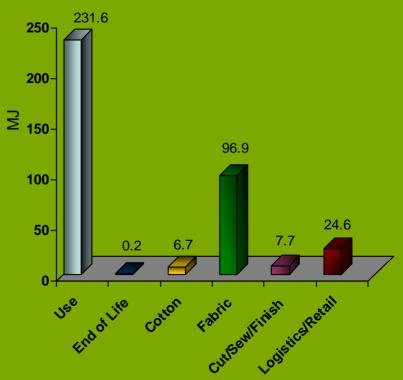
# **Dockers® Original Khaki – Energy Use**







Cradle-to-Grave Energy Use (MJ), Amount by Phase

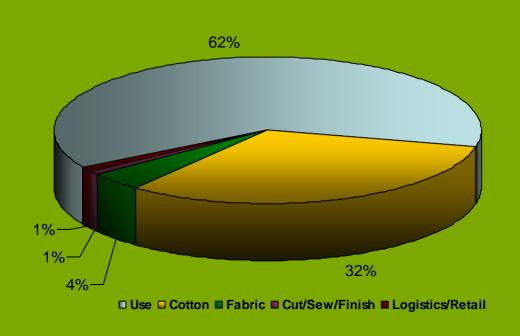


For the studied Dockers® Original Khaki pant (cradle to grave), the energy-use impact was highest at the consumer-use phase (63%)

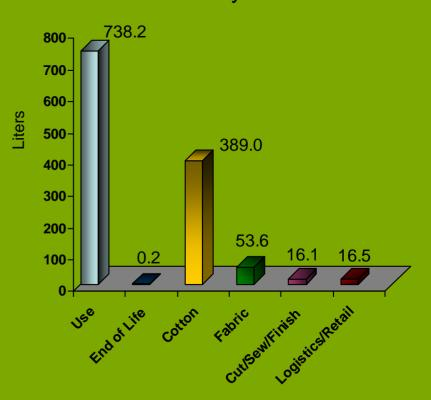
# Dockers® Original Khaki – Water Consumption



Cradle-to-Grave Water Consumption, % by Phase



Cradle-to-Grave Water Consumption, Amount by Phase



For the studied Dockers® Original Khaki pant (cradle to grave), water consumption was highest at the consumer-use and cotton-production phases (62% and 32% respectively)

### **Selected Assessment Methodologies**

Description

Impact

Indicator

6	FW.G
G	

Pafaranca

Chemical and Other Environmental

Bare et al., TRACI: the Tool for the

Chemical and Other Environmental

Impacts JIE, MIT Press, 2002.

Reduction and Assessment of

Impacts JIE, MIT Press, 2002.

Category	indicator	Description	Offic	Kelelelice
Energy Use	Primary energy demand	Measure of the total amount of primary energy extracted from the earth	MJ	An operational guide to the ISO- standards (Guinee et al.) Centre fro Milieukunde (CML), Leiden 2001
Climate Change	Global Warming Potential GWP)	Measure of greenhouse gas emissions, such as CO2 and methane	Kg CO <sub>2</sub> equivalent	IPCC. Climate Change 2001: <i>The Scientific Basis</i> . Cambridge, UK: Cambridge University Press, 2001.
Eutroph- ication	Eutrophication Potential	Measure of emissions that cause eutrophying effects to the environment	Kg Nitrogen equivalent	Bare et al., TRACI: the Tool for the Reduction and Assessment of Chemical and Other Environmental Impacts JIE, MIT Press, 2002.
Acidification	Acidification	Measure of emissions that	Kg H+ equivalent	Bare et al., TRACI: the Tool for the

Hnit

loadon	1 otomul	environment		Chemical and Other Environmental Impacts JIE, MIT Press, 2002.
Acidification	Acidificaiton Potential	Measure of emissions that cause acidifying effects to the environment.	Kg H+ equivalent	Bare et al., TRACI: the Tool for the Reduction and Assessment of Chemical and Other Environmental Impacts JIE, MIT Press, 2002.
Smog	Photo chemical Oxidant	Measure of emissions of precursors that contribute to low	NOx equivalent	Bare et al., TRACI: the Tool for the Reduction and Assessment of

Kg Benzene

equivalent;

Kg water

equivalent, PM2.5

2,4-D equivalent

equivalent; Toluene

Smog Photo chemical Oxidant Potential Potential Measure of emissions of precursors that contribute to low level smog

Toxicity Human Toxicity Potential: Eco
Measure of the potential toxicity of materials based on the

toxicity

Water

Potential

Water take

chemical condition, original

emission place and its fate.

consumed. Sources include surface and ground water

Measure of the water

# **Selected Impact Categories for Communication**



- Energy Use
- Climate Change
- Water Uptake





